

AP300 Combination pH/Redox (ORP) sensors

ABB MEASUREMENT & ANALYTICS | DATA SHEET | DS/AP300-EN REV. J



Measurement made easy

A reliable economic solution for a wide range of applications

Long life

- large PTFE junction provides resistance to fouling
- double junction with gelled electrolyte provides better-defined junction potentials, creating an inherently-stable reference junction that is resistant to poisoning

High accuracy

- specially formulated, low sodium-error glass for accuracy at high pH
- temperature sensor positioned perfectly to compensate for measurement and reference element temperature, ensuring rapid compensation and process temperature tracking

High reliability

- operates up to 105 °C (221 °F) and 6 bar (90 psi) @ 25 °C (77 °F)
- fouling-resistant flat glass available

High flexibility

- suitable for a wide range of applications
- available for insertion, immersion, flow-through and hot-tap
- standard- and blue-glass options
- bulb and flat-glass options

Economical

- cost-effective
- long life
- highly reliable

Introduction

ABB provides an unrivalled range of dedicated pH/Redox (ORP) sensors for a wide range of industrial duties.

The AP300 range of pH/Redox sensors offers a reliable and cost-effective solution for most industrial pH applications. It is the perfect starting point for pH or Redox measurements.

Combining measurement, reference and temperature compensation elements in a single unit, the AP300 is an economical solution for a wide variety of industrial applications; including water, food, pharmaceutical and chemical.

The AP300 probe is available in three different body types enabling the sensor to be used in immersion, insertion/flowthrough and hot-tap applications.

The 'Hot-tap' sensor variant enables fitting and retraction through a standard, full-port ball-valve keeping maintenance costs to a minimum.

Robust design, maximum protection

The electrolyte is a highly resistant gel, faced with a large area, dirt-resistant PTFE junction. These are encapsulated in a robust body, providing maximum resistance to chemical attack. The sensor can withstand operating conditions up to 105 °C and 6 bar @ 25 °C (221 °F and 90 psi @ 77 °F).

Insertion, flow-through, immersion (dip) and hot-tap

AP301

General-purpose in-line/immersion, twistlock sensors.

The AP301 is a PPS (Ryton) sensor for general applications that can be adapted to 1 in. NPT fittings using threaded twistlock process adapters. Dip-type immersion is achieved using an immersion guard and connection of the ³/₄ in. NPT back-thread to a customer-supplied dip-tube.

AP301 sensor with optional immersion guard

For flow-through applications, a flow cell can be fitted with either 1 in. BSP (part no. 7670043) or 1 in. NPT (part no. 7670046) threaded process connections.



Optional flow cell (flow-through)

...Insertion, flow-through, immersion (dip) and hot-tap

AP302 and AP303

General-purpose insertion, flow-through, immersion, $\frac{3}{4}$ in. NPT threaded sensors.

The AP302 and AP303 are constructed from PVDF (Kynar) and can be used in insertion, flow-through or immersion (dip) applications.

AP302 models have no sensor guard (flush) for use with flat glass to provide a flow-cleaned configuration.

AP303 models have a notched sensor guard to protect the bulb glass.



AP304 and AP305

General-purpose, hot-tap retractable sensors. Completing the series, the AP304 and AP305 are fullyretractable PVDF stainless steel-clad sensors. With these sensors, project and maintenance costs can be reduced significantly as the need for expensive by-pass systems or long immersion sensors are eliminated.



Hot-tap retractable sensor

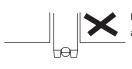
AP303 notched sensor

Flat / Notched sensor

Notched sensors are provided to protect the bulb glass and are especially suited to retractable and immersion sensors.

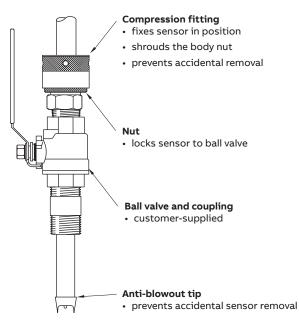


Flat sensor – for fouling applications



Notched sensor – not for fouling applications

Applications for sensor styles

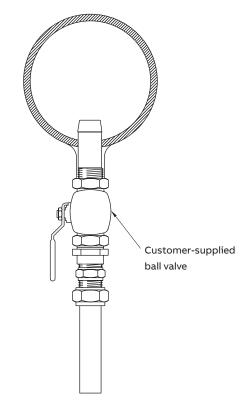


AP304 and AP305 anti-blowout tip and hand-compression fitting safety features

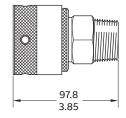
Hot-tap sensor

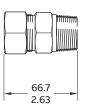
The safety of operators is paramount. This is maintained by incorporating an anti-blowout tip in the design of the AP304 & AP305; preventing accidental sensor removal. Unlike chain restraints, this safety-by-design is an integral part of the sensor's construction.

Connection with customer-supplied ball valve is achieved with either wrench or hand fittings. The hand compression fitting provides additional safety through two separate locking rings. A body nut union ring locks the sensor to the ball valve and enables sensor dismounting without complete disassembly. In addition, a compression ring fixes the sensor into position at the required insertion depth and seals the body from the process. This compression ring has an integral shroud that prevents access to the smaller body nut when the compression ring is loosened for sensor maintenance.



AP304 Hot-tap sensor - typical installation





AP304/5 compression fittings



AP305 hot-tap sensor

Double junction for long life

To maximize the life-span of the sensor, the AP300 features an inherently-stable, double junction arrangement. In addition, the sensor is designed to resist poisoning in two ways, by:

- effectively doubling the length of the diffusion path between the PTFE interface and the electrode, so any poisoning from the sample takes longer to reach it.
- discouraging any movement of the reference gel around the electrode by enclosing it in a glass tube open only at the top.

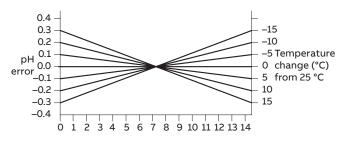


Double junction construction

Temperature compensation

The AP300's temperature compensator offers fast response and high accuracy. The temperature sensor is located at the tip of the AP300, together with the measuring and reference electrodes. This arrangement provides accurate process temperature measurement used to compensate for the effects of temperature on the electrodes to produce a precise pH measurement.

The temperature compensator is available as Balco 3k or Pt100.



Temperature compensation

Flat-glass

The flat end and glass design promotes self-cleaning and provides maximum resistance to fibrous build-up.



Flat and bulb glass variants

Glass options

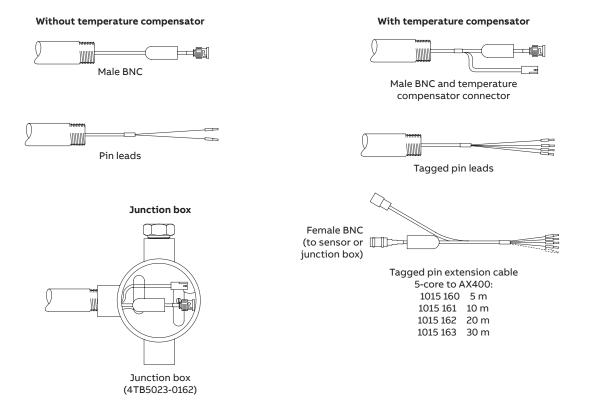
The AP300 range is available with ABB's specially formulated standard pH-sensitive glass or, optionally, with low-resistance glass that speeds up the response of the sensor by an order of magnitude at temperatures below 60 °C (140 °F). For applications with higher pH levels and temperatures, ABB's standard glass offers a much lower sodium error than competing products; enabling the sensor to maintain its accuracy even at very high pH levels, when sodium ions would otherwise cause inaccurate readings.

Sodium error at 25 °C (77 °F): 0.02pH in 1M NaOH



Cable options

Several connections are possible from the probe. An integral cable with tagged pins for direct connection to a transmitter or a male BNC connector for connection to an extension cable. Both tagged and BNC cables are available in versions that accommodate temperature signals. Cables are available in short, junction box-only lengths and in 5, 10, 20 and 30 m (16, 33, 66 and 98 ft.) lengths.

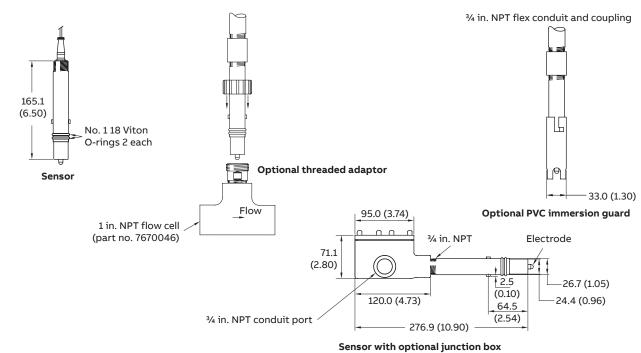


Sensor cables and junction box wiring

Overall dimensions

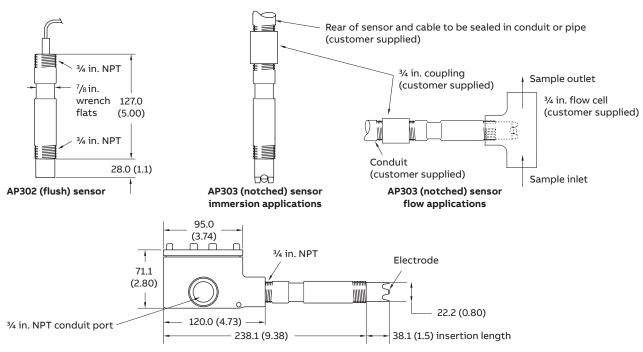
AP301

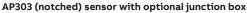
Dimensions in mm (in.)



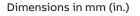
AP302 and AP303

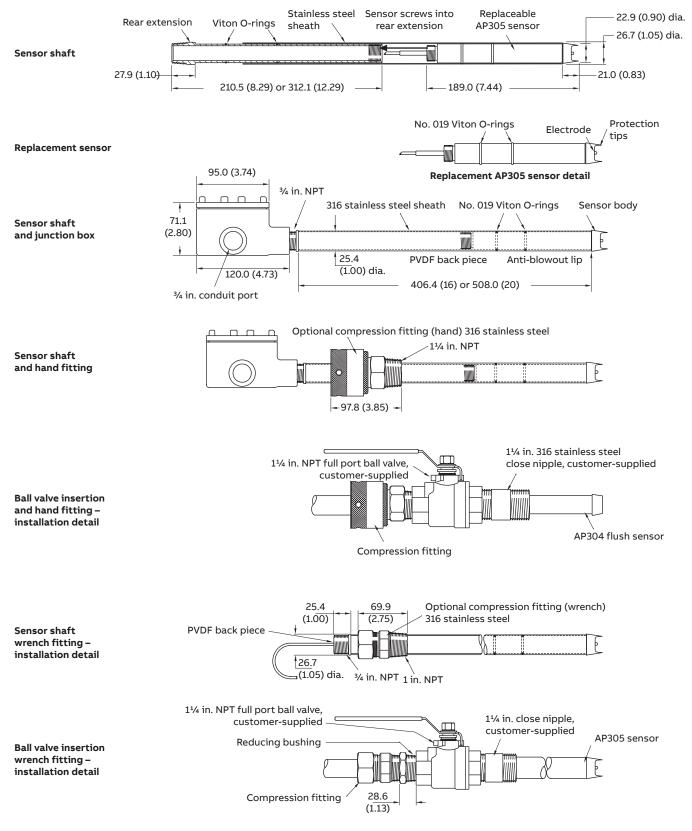
Dimensions in mm (in.)





AP304 and AP305





Specif	ication
--------	---------

General

General		
pH measuring range	e	
 Standard (yel 	low glass)	0 to 14 pH
 Low temperation 	ture (blue glass)	0 to 10 pH
Redox (ORP) measu	ring range	
–2000 to 2000 n	nV	
Temperature range		
 Body 	0 to 105 °C (32 to	o 221 °F)
 Bulb glass 	0 to 105 °C (32 to	o 221 °F)
 Flat glass 	5 to 100 °C (41 to	o 212 °F)
 Blue glass 	–5 to 60 °C (23 t	o 140 °F)
 Redox (ORP) 	0 to 105 °C (32 to	o 221 °F)
Pressure maximum		
6 bar (90 psi) @	25 °C (77 °F)	
Temperature compe	ensator (pH senso	ors only)
Integral Pt100 o	r Balco 3 k Ω	
Wetted materials		
 pH electrode 		Glass
 Redox (ORP) e 	electrode	Platinum
 Junction 		PTFE
 Blue glass -5 to 60 °C (<i>i</i> Redox (ORP) 0 to 105 °C (<i>i</i> Pressure maximum 6 bar (90 psi) @ 25 °C (77 °F) Temperature compensator (pH see Integral Pt100 or Balco 3 kΩ Wetted materials pH electrode Redox (ORP) electrode Junction Body AP301 Body AP302/3 and AP304/5 Flow cell 		PPS (Ryton)
 Body AP302/3 	3 and AP304/5	PVDF (Kynar)
 Flow cell 		PVC
Immersion guard		PVC
 AP304 and AF 	9305 shaft and	Stainless steel
compression	fitting	
pH glass types		
• Bulb ge	eneral duties	
• Flat in	-line, self-cleaning	9
• Blue lo	w temperature	

Reference system

Ag/AgCl-3.5M KCl in gel matrix

Reference junction

Porous PTFE

Spares and accessories

Threaded lock-nut adapter, PPS (Ryton) (1 in. NPT)	4TB9515-0120
PVC Immersion / dip guard	4TB5205-0120
Junction box (requires cable gland)	4TB5023-0162
Cable gland	4TB9515-0244
Flow cells	
1 in. NPT (for adapter) +	7670 046
1 in. NPT (for process connection)	
1 in. NPT (for adapter) +	7670 043
1 in. BSPT (for process connection)	
Flow cell pipeline adapters	
1 in. BSPT to ½ in. BSPT polypropylene	7601 420
1 in. BSPT to ½ in. NPT polypropylene	7601 430
Extension cables	
Extension cables Tagged pin extension cables	
Tagged pin extension cables	1015 160
Tagged pin extension cables (5-core 1015/16X for AX460 and AX466) 5 m (16 ft) 10 m (33 ft)	1015 161
Tagged pin extension cables (5-core 1015/16X for AX460 and AX466) 5 m (16 ft)	
Tagged pin extension cables (5-core 1015/16X for AX460 and AX466) 5 m (16 ft) 10 m (33 ft)	1015 161
Tagged pin extension cables (5-core 1015/16X for AX460 and AX466) 5 m (16 ft) 10 m (33 ft) 20 m (66 ft)	1015 161 1015 162 1015 163
Tagged pin extension cables (5-core 1015/16X for AX460 and AX466) 5 m (16 ft) 10 m (33 ft) 20 m (66 ft) 30 m (98 ft)	1015 161 1015 162
Tagged pin extension cables (5-core 1015/16X for AX460 and AX466) 5 m (16 ft) 10 m (33 ft) 20 m (66 ft) 30 m (98 ft) Buffer sachets (box of 25)	1015 161 1015 162 1015 163
Tagged pin extension cables (5-core 1015/16X for AX460 and AX466) 5 m (16 ft) 10 m (33 ft) 20 m (66 ft) 30 m (98 ft) Buffer sachets (box of 25) 4 pH	1015 161 1015 162 1015 163 0400/110
Tagged pin extension cables (5-core 1015/16X for AX460 and AX466) 5 m (16 ft) 10 m (33 ft) 20 m (66 ft) 30 m (98 ft) Buffer sachets (box of 25) 4 pH 7 pH	1015 161 1015 162 1015 163 0400/110 0400/120

_

Ordering information – sensor system

		,								
pH/Redox (ORP) sensor assembly	AP30	X	1	х	х	0	X	х	ХХ	X
Gel-filled, disposable sensor with dirt-repellent PTFE junction										
Body style										
Twist-lock insertion / immersion (TB551 style):										
Standard insertion – no sensor guard (flush)		1								
³ ⁄4 in. threaded insertion / immersion (TB556 style):										
Insertion depth 28 mm (1.1 in.) – no sensor guard (flush)		2								
Insertion depth 38 mm (1.5 in.) – notched sensor guard		3								
Hot-tap ball valve insertion (TB557 style):										
No sensor guard (flush)		4								
Notched sensor guard		5								
Measuring electrode										
Flat glass pH for in-line, fouling applications (5 to 100 °C [41 to 212 °F], 0 to 14 pH)				1						
Standard yellow glass, pH (0 to 105 °C [32 to 221 °F], 0 to 14 pH)				2						
Low resistance blue glass, pH (–5 to 60 °C [23 to 140 °F], 0 to 10 pH)				3						
Platinum, Redox (ORP)				5						
Integral temperature sensor					-					
None – Redox (ORP) sensors only					0					
Pt100 – pH sensors only					1					
$3 k\Omega - pH$ sensors only					2					
Liquid junction										
PTFE						0				
Junction box or integral cable length						-	1			
Short length cable – supplied without junction box							0			
3 m (10 ft)							1			
6 m (20 ft)							2			
9 m (30 ft)							3			
Integral junction box supplied with short length cable							8			
Sensor connectors							-			
Tagged pin leads – all tagged terminations								0		
Connectors – BNC on pH/Redox (ORP) + temperature compensator connector (if used)								1		
Also select for electrodes used with junction box								-		
Accessory hardware										
No accessory supplied									00	
For AP301:									00	
1 in. NPT, twist-lock adapter – Ryton (PPS)									12	
PVC immersion (dip) guard									13	
For AP304 & AP305:									13	
406 mm (16 in.) stainless steel sheath									20	
406 mm (16 in.) stainless steel sheath and 316 stainless steel wrench fitting									20	
406 mm (16 in.) stainless steel sheath and 316 stainless steel wiench nitting									22	
508 mm (20 in.) stainless steel sheath									23	
508 mm (20 m.) stainless steel sheath 508 mm (20 m.) stainless steel sheath and 316 stainless steel wrench fitting									23 24	
									24 25	
508 mm (20 in.) stainless steel sheath and 316 stainless steel hand fitting									20	
Instruction manual										
English										1
French										2
German										3
Spanish										4





ABB Measurement & Analytics

For your local ABB contact, visit: www.abb.com/contacts

For more product information, visit: www.abb.com/measurement

We reserve the right to make technical changes or modify the contents of this document without prior notice. With regard to purchase orders, the agreed particulars shall prevail. ABB does not accept any responsibility whatsoever for potential errors or possible lack of information in this document.

We reserve all rights in this document and in the subject matter and illustrations contained therein. Any reproduction, disclosure to third parties or utilization of its contents – in whole or in parts – is forbidden without prior written consent of ABB.

© Copyright 2021 ABB. All rights reserved.