# **SIEMENS**



## Room air quality sensors

QPA10x4

- Maintenance-free CO<sub>2</sub> sensing element based on optical infrared absorption measurement (NDIR = non dispersive infrared)
- · No recalibrations required
- Signal outputs DC 0...10 V or 4...20 mA adjustable

#### Use

In ventilation and air conditioning plants to enhance room comfort and optimize energy consumption by providing demand-controlled ventilation. The sensor acquires  ${\rm CO_2}$  concentrations and temperature.

Important!

The sensors may not be deployed as safety devices, e.g. as gas or smoke warning devices!

### Type summary

Type	Order number	Designation
QPA1004	S55720-S453	Room sensor CO <sub>2</sub>
QPA1064	S55720-S454	Room sensor CO <sub>2</sub> /T

#### **Engineering notes**

The sensor must be powered by a transformer for safety extra low-voltage (SELV) with separate windings, suited for 100 % duty.

Cable routing and cable selection

On applications with EMC problems, use shielded cables. For secondary power lines and signal lines, use twisted-pair cables.

## **Mounting notes**

near heat sources, and not exposed to direct light from spot lights.

Do not expose the sensor to direct solar radiation.

Seal the end of the conduit at the sensor to prevent false measurements due to drafts

through the conduit.

Mounting instructions

Mounting instructions are enclosed in the package.

#### **Disposal**



The device is considered electrical and electronic equipment for disposal in terms of the applicable European Directive and may not be disposed of as domestic garbage.

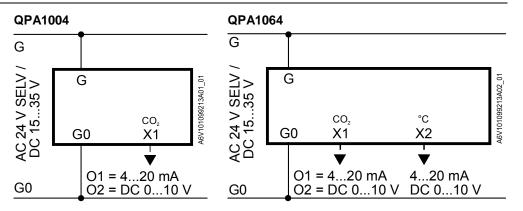
- Dispose of the device through channels provided for this purpose.
- Comply with all local and currently applicable laws and regulations.

#### **Technical data**

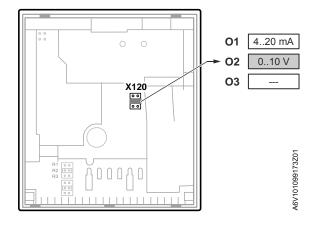
Power supply	Operating voltage	AC 24 V $\pm 20$ % or DC 1535 V (SELV) or
		AC/DC 24 V class 2 (US)
	Frequency	50/60 Hz at AC 24 V
	External supply line protection (EU)	Fuse slow max. 10 A or Circuit breaker max. 13 A Characteristic B, C, D according to EN 60898 or Power source with current limitation of max. 10 A
	Power consumption	At "U" output signal "I" output signal
		Max. <0.9 VA Max. <3.2 VA
Cable lengths for measuring	Measuring range	02000 ppm
signal	Measuring accuracy at 23 °C and 1013 hPa	$\leq \pm$ (60 ppm + 4 % of measured value)
Functional data "CO <sub>2</sub> "	Long time drift	≤±7 % of measuring range / 5 years (typically)
	Output signal, linear (terminal X1)	420 mA
	Recalibration free	8 years
Functional data "Temperature"	Measuring range	050 °C
with QPA1064	Measuring accuracy at DC 24 V and 23 °C	±0.5 K
	Output signal, linear (terminal X2)	420 mA
		DC 010 V
Degree of protection	Protection degree of housing	IP30 according to EN 60529
	Protection class	III according to EN 60730-1
Electrical connections	Screw terminals for	1× 2.5 mm <sup>2</sup> or 2× 1.5 mm <sup>2</sup>
Environmental conditions	Operation to Climatic conditions Temperature (housing incl. electronics) Humidity Mechanical conditions	IEC 60721-3-3 Class 3K3 050 °C 095 % r. F (non condensing) Class 3M2

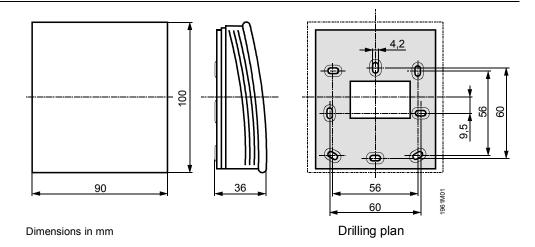
	Transport to Climatic conditions Temperature Humidity Mechanical conditions	IEC 60721-3-2 Class 2K3 -25+70 °C <95 % r. F. Class 2M2
Materials and colors	Cover	ASA + PC, NCS S 0502-G (white) equates to RAL9010
	Housing	ASA + PC, NCS 2801-Y43R (grey) equates to RAL7035
	Mounting plate	PC, NCS 2801-Y43R (grey) equates to RAL7035
	Sensor (complete)	Silicone free
	Packaging	Corrugated cardboard
Directives and Standards	Product standard	EN 60730-1
		Automatic electrical controls for household and similar use
	Electromagnetic compatibility (Applications)	For use in residential, commerce, light-industrial and industrial environments
	EU Conformity (CE)	CE1T1961xx*)
	RCM Conformity	CE1T1961en_C1 *)
	UL	UL 873, http://ul.com/database
Environmental compatibility	The product environmental declaration CE1E1961*) contains data on environmentally compatible product design and assessments (RoHS compliance, materials composition, packaging, environmental benefit, disposal).	
Weight	Incl. packaging	Approx. 0.10 kg
	*) The documents can be downloaded from <a href="http://siemens.com/bt/download">http://siemens.com/bt/download</a> .	

#### **Connection terminals**



G System potential AC 24 V (SELV) or DC 15...35 V G0 System neutral and measuring neutral X1, X2 Signal output DC 0...10 V or 4...20 mA





Siemens Switzerland Ltd.
Building Technologies Division
International Headquarters
Theilerstrasse 1a
6300 Zug
Switzerland
Tel. +41 58-724 24 24
www.siemens.com/buildingtechnologies

© Siemens Switzerland Ltd, 2017 Technical specifications and availability subject to change without notice

Issued by: