## **SIEMENS**

Data sheet 3RV2011-0CA10



Circuit breaker size S00 for motor protection, CLASS 10 A-release 0.18...0.25 A N-release 3.3 A screw terminal Standard switching capacity

product brand name	SIRIUS
product designation	Circuit breaker
design of the product	For motor protection
product type designation	3RV2
General technical data	
size of the circuit-breaker	S00
size of contactor can be combined company-specific	S00, S0
product extension auxiliary switch	Yes
power loss [W] for rated value of the current	
<ul> <li>at AC in hot operating state</li> </ul>	5.5 W
at AC in hot operating state per pole	1.8 W
insulation voltage with degree of pollution 3 at AC rated value	690 V
surge voltage resistance rated value	6 kV
shock resistance according to IEC 60068-2-27	25g / 11 ms
mechanical service life (operating cycles)	
<ul> <li>of the main contacts typical</li> </ul>	100 000
of auxiliary contacts typical	100 000
electrical endurance (operating cycles) typical	100 000
type of protection according to ATEX directive 2014/34/EU	Ex II (2) GD
certificate of suitability according to ATEX directive 2014/34/EU	DMT 02 ATEX F 001
reference code according to IEC 81346-2	Q
Substance Prohibitance (Date)	10/01/2009
Ambient conditions	
installation altitude at height above sea level maximum	2 000 m
ambient temperature	
<ul> <li>during operation</li> </ul>	-20 +60 °C
during storage	-50 +80 °C
during transport	-50 +80 °C
relative humidity during operation	10 95 %
Main circuit	
number of poles for main current circuit	3
adjustable current response value current of the current- dependent overload release	0.18 0.25 A
operating voltage	
rated value	20 690 V
<ul> <li>at AC-3 rated value maximum</li> </ul>	690 V
at AC-3e rated value maximum	690 V
operating frequency rated value	50 60 Hz
operational current rated value	0.25 A
operational current	

• at AC-3 at 400 V rated value	0.25 A
at AC-3e at 400 V rated value	0.25 A
operating power	
• at AC-3	
— at 230 V rated value	0 kW
— at 400 V rated value	0.06 kW
— at 500 V rated value	0.1 kW
— at 690 V rated value	0.1 kW
• at AC-3e	
— at 230 V rated value	0 kW
— at 400 V rated value	0.06 kW
— at 500 V rated value	0.1 kW
— at 690 V rated value	0.1 kW
operating frequency	U. I RVV
• at AC-3 maximum	15 1/h
• at AC-3e maximum	15 1/h
Auxiliary circuit	13 1/11
number of NC contacts for auxiliary contacts	0
number of NO contacts for auxiliary contacts	0
number of NO contacts for auxiliary contacts number of CO contacts for auxiliary contacts	0
	V
Protective and monitoring functions	
product function	No
ground fault detection	No
phase failure detection	Yes
trip class	CLASS 10
design of the overload release	thermal
maximum short-circuit current breaking capacity (Icu)	
at AC at 240 V rated value	100 kA
at AC at 400 V rated value	100 kA
<ul> <li>at AC at 500 V rated value</li> </ul>	100 kA
at AC at 690 V rated value	100 kA
operating short-circuit current breaking capacity (Ics) at AC	
at 240 V rated value	100 kA
at 400 V rated value	100 kA
at 500 V rated value	100 kA
at 690 V rated value	100 kA
response value current of instantaneous short-circuit trip unit	3.3 A
UL/CSA ratings	
full-load current (FLA) for 3-phase AC motor	
• at 480 V rated value	0.25 A
at 600 V rated value	0.25 A
Short-circuit protection	
product function short circuit protection	Yes
design of the short-circuit trip	magnetic
Installation/ mounting/ dimensions	
mounting position	any
fastening method	screw and snap-on mounting onto 35 mm DIN rail according to DIN EN 60715
height	97 mm
width	45 mm
depth	97 mm
required spacing	
with side-by-side mounting at the side	0 mm
• for grounded parts at 400 V	
— downwards	30 mm
— upwards	30 mm
— at the side	9 mm
• for live parts at 400 V	
— downwards	30 mm
— upwards	30 mm
— at the side	9 mm
5. a. c.	

Confirmation	KC	
General Product Approval		For use in hazar ous locations
rtificates/ approvals		
isplay version for switching status	Handle	
ouch protection on the front according to IEC 60529	finger-safe, for vertical contact from the front	
protection class IP on the front according to IEC 60529	IP20	
1 value for proof test interval or service life according to IEC 1508	10 a	
<ul> <li>with low demand rate according to SN 31920</li> </ul>	50 FIT	
ailure rate [FIT]		
<ul> <li>with high demand rate according to SN 31920</li> </ul>	50 %	
with low demand rate according to SN 31920	50 %	
roportion of dangerous failures		
with high demand rate according to SN 31920	5 000	
310 value		
fety related data		
• for main contacts	M3	
lesign of the thread of the connection screw		
ize of the screwdriver tip	Pozidriv size 2	
lesign of screwdriver shaft	Diameter 5 to 6 mm	
for main contacts with screw-type terminals	0.8 1.2 N·m	
ightening torque		
for AWG cables for main contacts	2x (18 14), 2x 12	
finely stranded with core end processing	2x (0.5 1.5 mm²), 2x (0.75 2.5 mm²)	
— solid or stranded	2x (0,75 2,5 mm²), 2x 4 mm²	
• for main contacts		
ype of connectable conductor cross-sections		
rrangement of electrical connectors for main current ircuit	Top and bottom	
for main current circuit	screw-type terminals	
ype of electrical connection		
nnections/ Terminals		
— forwards	0 mm	
— at the side	30 mm	
— backwards	0 mm	
— upwards	50 mm	
— downwards	50 mm	
for live parts at 690 V		
— forwards	0 mm	
— at the side	30 mm	
— backwards	0 mm	
— upwards	50 mm	
— downwards	50 mm	
for grounded parts at 690 V		
— at the side	9 mm	
— upwards	30 mm	
— downwards	30 mm	
• for live parts at 500 V	20	
— at the side	9 mm	
— upwards	30 mm	
— downwards	30 mm	

For use in hazardous locations

**Declaration of Conformity** 

Marine / Shipping

**Test Certificates** 







**Special Test Certific**ate

Type Test Certificates/Test Report



## Marine / Shipping

other











Confirmation

other

Railway



Confirmation

Vibration and Shock

## Further information

Siemens has decided to exit the Russian market (see here).

https://press.siemens.com/global/en/pressrelease/siemens-wind-down-russian-business

Siemens is working on the renewal of the current EAC certificates.

Please contact your local Siemens office on the status of validity of the EAC certification if you intend to import or offer to supply these products to an EAC relevant market (other than the sanctioned EAEU member states Russia or Belarus).

Information on the packaging

https://support.industry.siemens.com/cs/ww/en/view/109813875

Information- and Downloadcenter (Catalogs, Brochures,...)

https://www.siemens.com/ic10

Industry Mall (Online ordering system)

https://mall.industry.siemens.com/mall/en/en/Catalog/product?mlfb=3RV2011-0CA10

Cax online generator

http://support.automation.siemens.com/WW/CAXorder/default.aspx?lang=en&mlfb=3RV2011-0CA10

Service&Support (Manuals, Certificates, Characteristics, FAQs,...)

https://support.industry.siemens.com/cs/ww/en/ps/3RV2011-0CA10

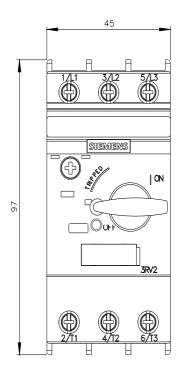
Image database (product images, 2D dimension drawings, 3D models, device circuit diagrams, EPLAN macros, ...)

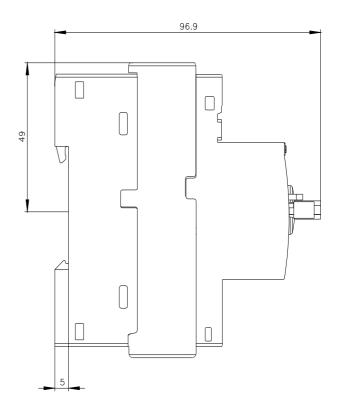
http://www.automation.siemens.com/bilddb/cax\_de.aspx?mlfb=3RV2011-0CA10&lang=en

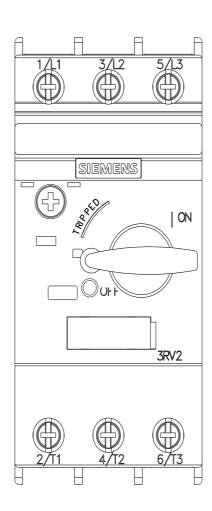
Characteristic: Tripping characteristics, I2t, Let-through current

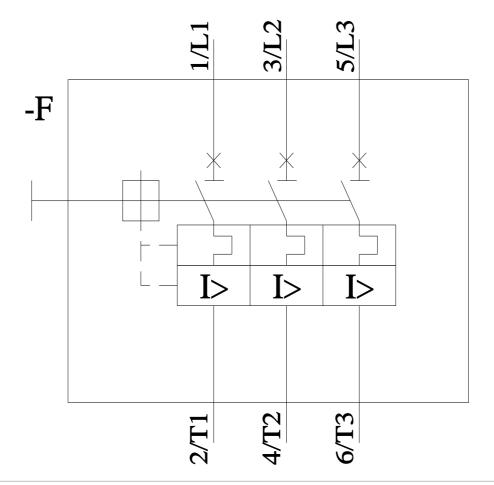
https://support.industry.siemens.com/cs/ww/en/ps/3RV2011-0CA10/char

Further characteristics (e.g. electrical endurance, switching frequency)
http://www.automation.siemens.com/bilddb/index.aspx?view=Search&mlfb=3RV2011-0CA10&objecttype=14&gridview=view1









last modified: 11/21/2022 🖸