Rated operating

dist. (S_n)

Analog

Output

Specifications

······································	metal rolled finish, size 200 x 200 mm. 250 - 3500 mm	NG or NK or
Blind zone	≤ 250 mm	Ripple
Repeatability	0.2%	No-loa
Linearity error	0.5%	Output
Beam angle	±6°	digital (Max. I
Sensitivity Push-button Resolution	P1 (longest setpoint) P2 (shortest setpoint) 2 mm	Output digital Max. I
Temperature drift	0.1%/°C @ -20° to +70° C	Minimu
Temperature compensation	Yes	digital
Hysteresis (H)	Min. 0.5%	OFF-st output

Rated operating distance (S_a) Reference target: 1 mm Rated operational voltage (U_R) r PG versions r PK versions

	(ripple included)
Ripple (U _{rpp})	≤ 5%
No-load supply current (l _o)	50 mA @ U _B max
Output current continuous digital output (l_)	
Max. load capacity 100 nF	100 mA
Output current short-time digital output (I)	
Max. load capacity 100 nF	100 mA
Minimum operational current	
digital output (I _m)	0.5 mA
OFF-state current digital output (I)	10 µA

A family of diffuse ultrasonic sensors with sensing range from 250-3500 mm with a resolution as low as 2.0 mm. The sensor contains both an analogue and a digital output. The output is either 0-10V or 4-20 mA and the digital output NPN or PNP, NO or NC which forms a windows detection.

Type Selection

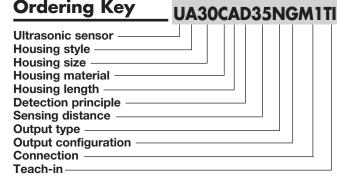
Housing

diameter

Connec-

tion

The sensor is the ideal choice for distance measurement, level measurement, diameter measurement or loop control. Due to use of microprocessor control the digital filtering makes the sensor immune to most electromagnetic interferences.



Ordering no.

UA 30 CAD 35 NG M1 TI UA 30 CAD 35 NG TI

UA 30 CAD 35 NK M1 TI

UA 30 CAD 35 PG M1 TI

UA 30 CAD 35 PK M1 TI

UA 30 CAD 35 NK TI

UA 30 CAD 35 PG TI

UA 30 CAD 35 PK TI

12 to 30 VDC

15 to 30 VDC

Product Description

- Cylindrical M30 PBT housing
- Sensing distance: 250-3500 mm
- Power supply: 12 (15) to 30 VDC
- Outputs: 0-10 VDC or 4-20 mA and one switching output NPN or PNP.
- Linearity error 0.5%
- Repeatability 0.2%
- Beam angle. ±6°
- · Protection: Short-circuit, reverse polarity and overvoltage
- Protection degree IP 67, Nema 4X
- 2 m cable or M12 plug

Digital output

NPN/PNP



Ultrasonic Diffuse, Analogue and Digital Output Types UA30CAD.....TI



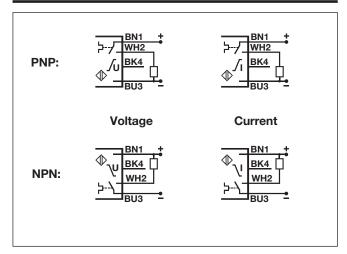
CARLO GAVAZZI

Specifications (cont.)

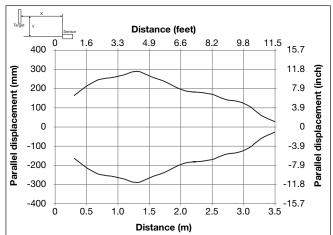
Voltage drop digital output $(U_d) \le 2.2$ VDC @ 100 mA				
Protection				
Digital output	Short-circuit, overvoltage			
5	pulses and reverse polarity			
Supply	Overvoltage pulses and			
	reverse polarity			
Analogue output	Overvoltage pulses			
Analog output				
NG. or PG. types	4 to 20 mA			
NK or PK types	0 to 10 VDC			
Load				
4 to 20 mA	max. 500 Ω			
0 to 10 VDC	min. $3 k\Omega$			
Carrier frequency	112 kHz			
Operating frequency digital				
output (f)	≤ 2 Hz			
Response time OFF-ON				
digital output (t _{on})	≤ 250 mS			
Response time ON-OFF				
digital output (t _{OFF})	< 250 mS			
Response time analog output				
Power ON delay	≤ 500 mS			
	<u><u> </u></u>			
Output function, open collector				
	NPN or PNP			
By sensor type				
Output switching function	One open collector transis-			
	tor and one analogue			
	output to be configured as:			
	- Windows function with			
	N.O or N.C. output.			
	- Analogue output with			
	positive or negative slope.			
Indication				
Output ON	Yellow LED			
Echo received	Green LED			

Environment Installation category	III (IEC 60664/60664A; 60947-1)
Pollution degree	3 (IEC 60664/60664A;
Degree of protection	60947-1) IP67 (IEC 60529; 60947-1) Nema 4X
Ambient temperature	
Operating Storage	-20° to +70°C (-4° to +158°F) -35° to +70°C (-31° to +158°F)
Vibration	10 to 55 Hz, 1.0 mm/6G. (IEC/EN 60068-2-6)
Shock	30 g / 11 mS, 3 directions (IEC/EN 60068-2-27)
Rated insulation voltage	< 500 VAC (rms)
Housing Material body Material front Material back, plug Material back, cable Material push-button Sealing around push-button Material sealing front	PBT Epoxy-glass resin Grilamid Grilamid TPE TPE TPE
Connection	
Cable	PVC, grey, 2 m,
Plug	4 x 0.34 mm ² , Ø = 4.7 mm M12, 4-pin (CON. 14-series)
Tightening torque	≤ 1.5 Nm
Weight	
Cable version	160 g
Plug version	90 g
CE-marking	Yes
Approvals	cULus (UL508)

Wiring Diagram

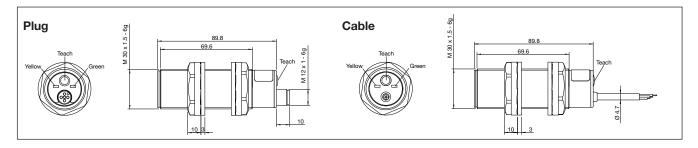


Detection Range



CARLO GAVAZZI

Dimensions



Programming setup

General set up of sensing point P1 (longest distance) and Shortest distance (P2) independent on the sensor type or function.

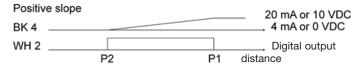
- 1) Mount the sensor in the selected application
- 2) Place a target in front of the sensor at the maximum required distance (P1), then press shortly on the teach-button, the Yellow LED switch Off and then On and start flashing. The distance (P1) is now saved in the sensor, and the target can be moved. I)
- 3) Place the target at the minimum distance requested (P2), then press shortly on the teach-button, the yellow LED turn Off then flash 5 times . The distance (P2) is now saved in the sensor and the target can be moved. II)

I) P1 can be set to a maximum exceeding the family specification for the sensor by removing the target in front of the sensor, push and hold the teach-button more than one second and the sensing distance is set at a unique distance for this sensor only. Do not use this function for an analogue output.

II) The second switch point can be set to minimum by setting the target within the blind zone close to the sensor head or by covering the sensor head with your hand while teaching P2.

Sensors with 1 digital output and one analogue output UA..CAD..PG/PK/NG or NK types

1) The factory setting is Normally Open N.O. for the digital output and positive slope for the analogue output.



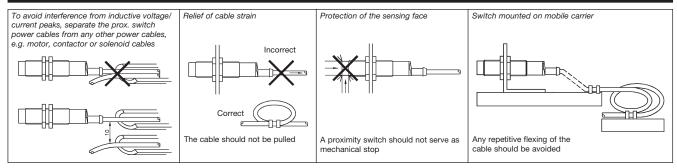
2) To reverse the slope to negative and reverse the N.O. output to Normally Closed N.C. Push the teach-button for 8 second until the yellow LED flash fast release the teach button and the LED will flash 5 times to acknowledge the change in function.

Negative	e slope		20 mA or 10 VDC
BK 4 _			4 mA or 0 VDC
WH 2 _			Digital output
	P2	P1	distance

3) To switch back to positive slope or N.O. output, repeat step 2.



Installation Hints



Delivery Contents

Accessories

• Connector type CONM14NF.. series

- Ultrasonic sensor: UA30CAD....
- Installation instruction
- Mounting:
- 2 x M30 Nuts
- 2 x rubber washers
- Packaging: Carton box 35 x 107 x 173 mm